

Campus Housing

Penny Cox
Associate Vice President for Administration
December 12, 2017



Agenda

1. Housing Transformation Update

2. Kirwan-Blanding Complex Recommendation

3. Graduate/Family Housing Recommendation



Housing Transformation Update



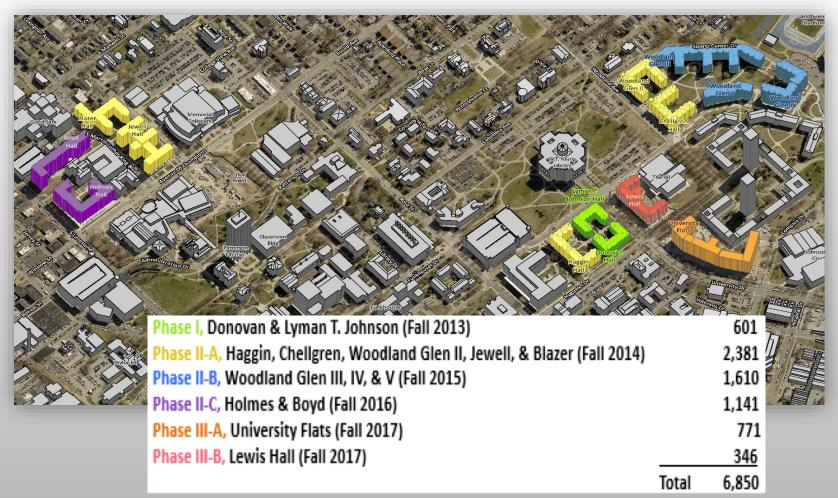


Housing Transformation

	2011-12	2012-13	2013-14	2014-15	2015-16	2016-17	2017-18	2018-19
Undergraduate	-	-	601	2,381	1,610	1,141	978	-
EdR New Online								
EdR Cumulative	-	-	601	2,982	4,592	5,733	6,711	6,711
UK Premium/Wildcat Coal Lodge	722	722	722	722	722	722	565	565
UK Traditional	4,432	4,432	3,892	2,515	1,342	167	-	-
Total Undergraduate	5,154	5,154	5,215	6,219	6,656	6,622	7,276	7,276
Graduate								
EdR New Graduate/Family	-	-	-	-	-	-	139	139
UK Graduate/Family	818	818	506	559	559	559	515	515
Total Graduate	818	818	506	559	559	559	654	654
Grand Total	5,972	5,972	5,721	6,778	7,215	7,181	7,930	7,930
Enrollment								
Undergraduate	20,152	20,878	21,495	22,274	22,761	22,674	22,476	
Graduate	7,942	8,050	7,890	7,857	7,959	8,087	7,997	
Total	28,094	28,928	29,385	30,131	30,720	30,761	30,473	



Aerial Map- New Construction





Kirwan-Blanding Complex Recommendation





Kirwan-Blanding Complex





Kirwan-Blanding Current Condition

- 2,696 beds (two towers and eight low-rises) and dining commons
- 50 years old; 59.0% Facility Condition Index (FCI*)
 - FCI greater than 10% is considered poor
- Lack living/learning spaces for students
- Buildings are currently vacant
- EdR and UK Premium beds sufficient to accommodate current demand

*FCI = total cost of deferred maintenance / estimated replacement value; 0-5% = good condition; 5-10% = fair condition; >10% = poor condition



Kirwan-Blanding Scenarios

	Mothball	Renovate	Full Demo ⁴
Cost	\$275K/year	\$126.6M	\$15.0M
Annual Impact			
Revenues	\$0	\$11.6M	\$0
Expenses			
Operating ¹	\$275K	\$6.8M	\$15M
Debt Service ²	\$0	\$9.0M	
Sinking Fund ³	\$0	\$0.6M	
Net Income	-\$275K	-\$4.8M	-\$15M
Student Rate ⁵		\$2,615	
Break-Even Rate		\$3,852	

^{1.} Operating = Residence Life, maintenance, utilities, admin

^{2.} Debt Service = \$126.6M debt load, 20 years, 4%

^{3.} Sinking Fund = Capital Reserve of \$239 per bed

^{4. \$15}M Demo = \$6.8M implosion + \$3.1M asbestos abatement + \$5.1M utility re-route

^{5.} Student Rate = FY16 rate \$2,393 + 3% /yr



Kirwan-Blanding Renovate Scenario Rate Comparison

Unit Type	SF Per Unit	SF Per Bed	Rate	Rate Per SF		
2018-2019 Academic Year Rates						
4-Person Suite (UK)	620	155	\$3,700	\$23.87		
4-Person Suite (P3)	787	197	\$3,874	\$19.69		
2-BR Suite (P3)	506	253	\$4,416	\$17.45		
Kirwan Blanding Complex						
2015-2016 Academic Year	188	94	\$2,393	\$25.46		
Renovate & Break Even	188	94	\$3,852	\$40.97		

Note: 2015-16 K-B Student Rate was \$2,393 per semester. If escalated at 3% per year, 2018-19 Student Rate would be \$2,615 per semester or \$27.82 per SF



Kirwan-Blanding Concept





Kirwan-Blanding Concept

- Lawn/Green Space
- Site Improvement Cost = \$5M-\$6M





Kirwan-Blanding Concept

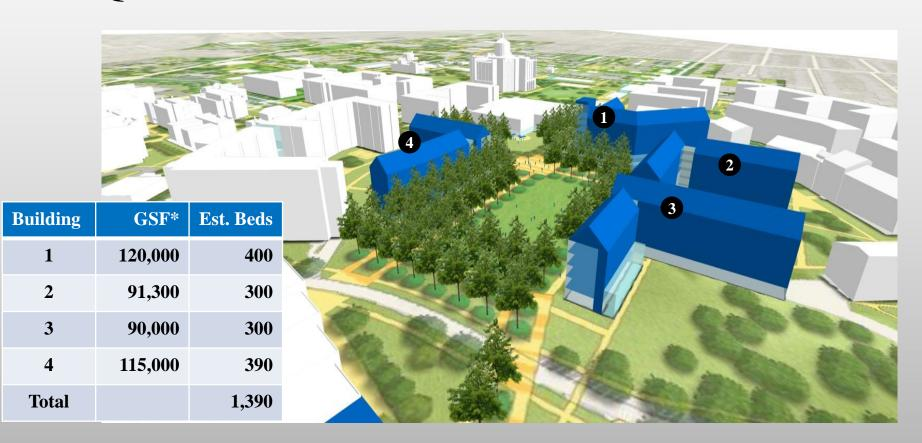








Quad











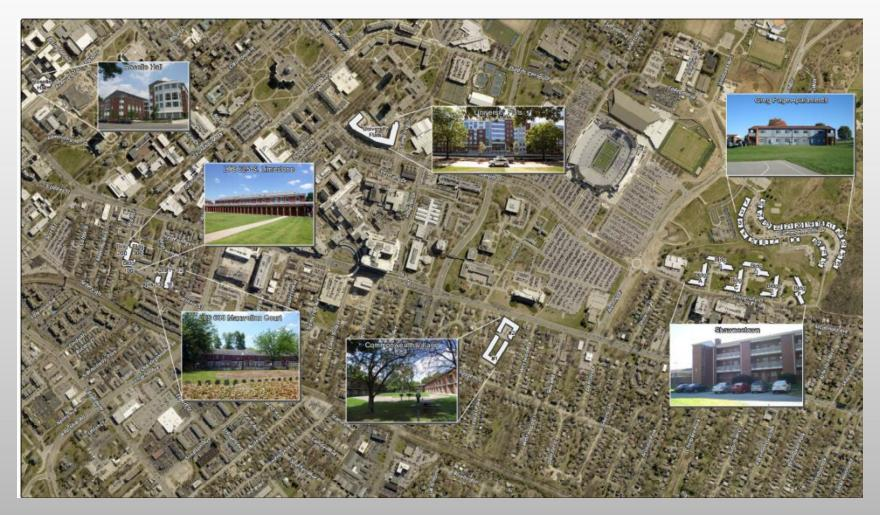


FCR 6 What are we recommending?

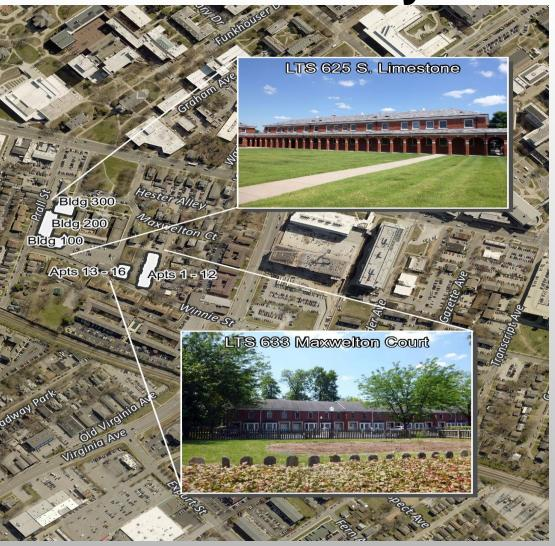
- Declare the property surplus and authorize the Executive Vice President for Finance and Administration, or his designee, to proceed with design and demolition of the Kirwan-Blanding Resident Housing Complex and Dining Commons
- The scope of this project is not expected to exceed \$25,000,000 and will be funded with a combination of agency funds and/or third-party financing. The demolition project was authorized by the 2016 Session of the Kentucky General Assembly, Decommission Facilities Pool at \$25,000,000 (Restricted Funds)



Graduate/Family Housing Recommendation






























Anderson Strickler Study

- Methodology:
 - Focus Groups
 - Off-campus Market Analysis
 - Peer Institution Analysis
 - Student Survey
- UK Graduate/Family facilities have reached the end of their useful life.
 - Average age of buildings: 50 years
 - Facility Condition Index (FCI*) range 35% to 60.6%;
 - #1 reason students gave for moving off-campus was building age and condition

*FCI = total cost of deferred maintenance / estimated replacement value; 0-5% = good condition; 5-10% = fair condition; >10% = poor condition



Anderson Strickler Study

• Results:

- Housing is important to core groups of students
- Recommended to offer housing units for 6% 10%
 of full-time graduate/professional enrollment
- Factors to consider:
 - Buildings in worst condition
 - Number of units
 - Type of units



Graduate/Family Housing Supply and Demand

#	Grad/Family Housing Fall 2017	Yr Constructed	FCI	Units	Occupancy #	Occupancy %
1	Roselle	2005	5.0%	79	49	62%
2	Lexington Theological Seminary	Built 1993, purchased 2013	35.0%	60	59	98%
3	Commonwealth Village	Built 1963, purchase 1976	38.4%	123	0	0%
4	Greg Page	1979	55.4%	190	175	92%
5	Shawneetown	1959	60.6%	186	171	92%
	UK Total			638	454	71%
6	University Flats (P3)	2017		139	139	100%
	Total Grad/Family			777	593	76%



Greg Page Apartments

- 24 buildings; 190 units; 92% occupancy
- Built in 1979
- Very poor condition
 - Facility Condition Index: 55.4%
 - Cost to Renovate: \$38.4M
- Recommendation:
 - Rebuild on existing apartment pads with one- and twobedroom, 3-story garden style apartments
 - 25 buildings; 300 units (504 beds)



Greg Page Design Concept





Shawneetown

• 186 units, 92% occupancy

• Built in 1959

• Facility Condition Index = 60.6%

- Recommendation:
 - Land-bank for future use



Shawneetown Design Concept





Commonwealth Village

• 123 units; 0% occupancy

• Built in 1963; 3 acres on Nicholasville Rd

- Very poor condition
 - Facility Condition Index = 38.4%



FCR 7 What are we recommending?

• Declare the property surplus and authorize the Executive Vice President for Finance and Administration, or his designee, to sell using the method that produces the highest price

 Create a graduate housing replacement fund from the proceeds



• Implementation of the proposed concepts will be approached in phases to manage the housing supply

Concept Completion Summary						
#	Residence	Unit Types	Units			
1	Lexington Theological Seminary	26 Efficiency 14 1-BR 4 2-BR 16 TH	60			
2	Greg Page	96 1-BR 204 2-BR	300			
3	Roselle	79 Single	79			
4	University Flats	59 Studio 80 1-BR	139			
	Total Grad/Family		578			
	Current Occupancy		593			



Q & A